## Survey Results for CSUEB PreK-12 Professional Education Unit Exit Survey

This East Bay Education Unit (TED, EDLD, EPSY and CSD) survey is used to gather "common" data from it's credential and master's students for programs in Adm Svcs, Curr/ECE, Ed Tech, PPS, Reading, Spec Ed, Speech, and Teaching; programs may optionally include a supplemental exit survey

Included Response Periods: Teaching Cred Multiple Subject Spr'14

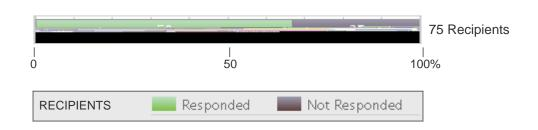
Compare Results By: Course

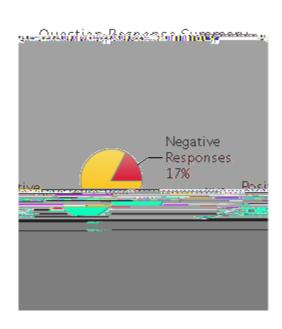
Included Courses/Organizations: All Courses

## Overall Summary

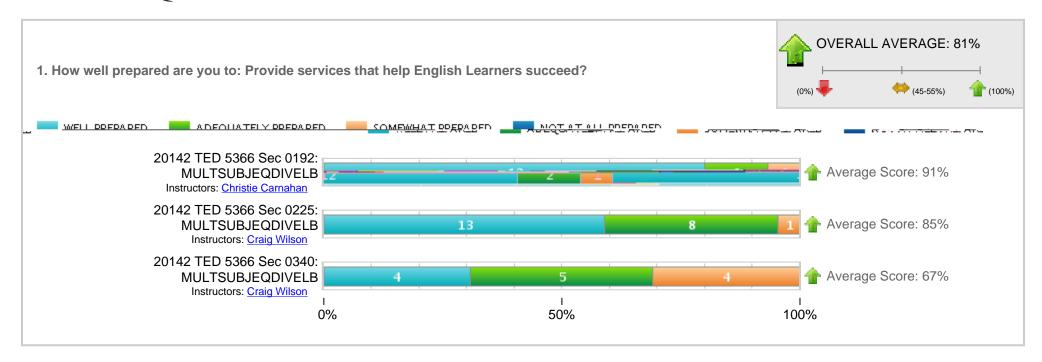
Total Survey Recipients: 75

Response Rate for Teaching Cred Multiple Subject Spr'14





## **Detailed Question Results**



4. How well prepared are you to: Work collaboratively with children, parents, staff, administrators, and teachers to achieve equitable learning outcomes and equitable environments?

